
NORTH FORT MYERS, FL



SIZE

68,865 square feet

DEMOGRAPHICS

I mile	3 mile	5 mile				
Population 9,682	on 57,714	173,773				
Househo 3,941	o lds 24,547	71,686				
Median HH Income (\$) 72,915 63,696 60,364						

MAJOR TENANT(S)

Publix

LEASING CONTACT

Mark Porter Mobile (803) 338-6004 mporter@phillipsedison.com



Orange Grove Shopping Center
Horth
Fore Hyars

LOCATION

4065 Hancock Bridges Parkway | North Fort Myers, FL 33903

PROPERTY HIGHLIGHTS

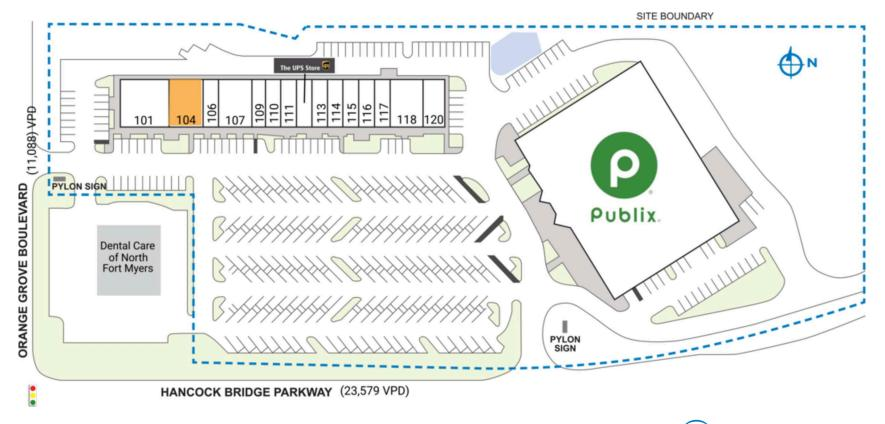
- · Anchored by Publix with Papa Murphy's Pizza and Supercuts
- Located in North Fort Myers with a population exceeding 57,700 in a three-mile radius and an average household income over \$83,400
- The center is location at the high-traffic intersection of Hancock Bridge Parkway (23,500 VPD) and Orange Grove Boulevard (11,000 VPD)



PHILLIPS EDISON & COMPANY[®]

4065 Hancock Bridges Parkway | North Fort Myers, FL 33903


SPACE	TENANT	SQ. FT.	110 Ditto Boutique	1,200 SF	116 Tobacco & Vape	1,200 SF	SITE LEGEND
101	Florida Autism Center	3,900 SF	III Trendsetters Barber Shop	1,200 SF	117 Hair Shapers	1,200 SF	Available
104	AVAILABLE	2,400 SF	112 The UPS Store	1,200 SF	118 Pu Thai	2,400 SF	
106	Quench'd	1,200 SF	113 Chinatown Restaurant	1,200 SF	120 Pizza Connection	1,500 SF	Leased (not occupied)
107	Monte Alban	2,554 SF	114 Nail Art	1,200 SF	200 Publix	44,265 SF	Owned by Others
109	Liberty Tax and Loans	1,046 SF	115 Hibachi Express III	1,200 SF	TOTAL SQ. FT.	68,865	Site Boundary



DISCLAIMER - This site plan is for general information purposes only and is not intended to constitute representations and warranties by Landlord as to the ownership of the real property depicted herein or the identity or nature of any occupants thereof.

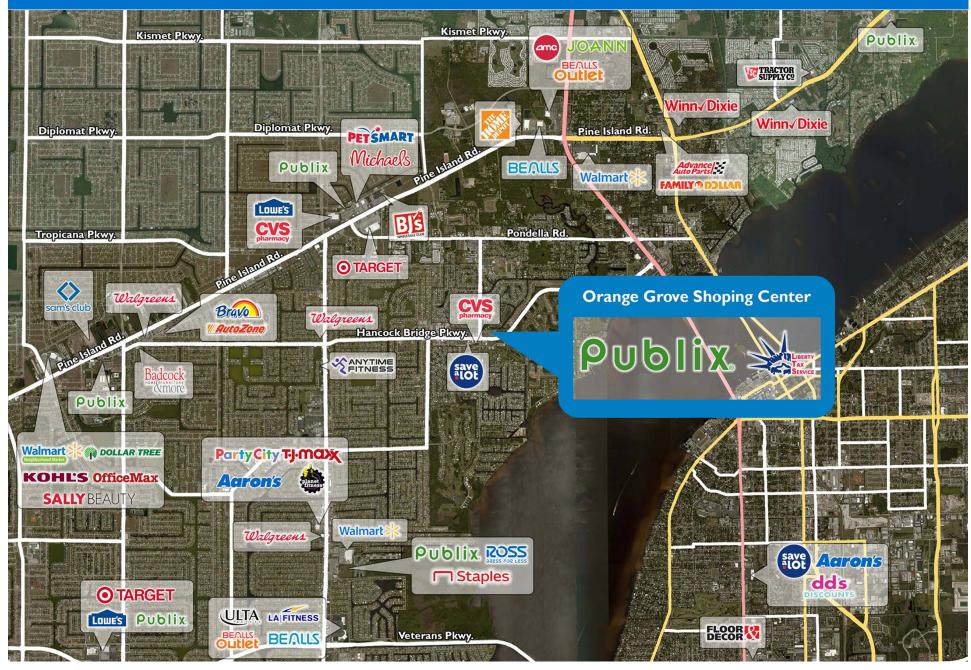
HILLIPS EDISON & COMPANY®

4065 Hancock Bridges Parkway | North Fort Myers, FL 33903



PHILLIPS EDISON & COMPANY®

4065 Hancock Bridges Parkway | North Fort Myers, FL 33903



PHILLIPS EDISON & COMPANY®

Demographic Summary Report

1990 - 2000 Census, 2023 Estimates & 2028 Projections Calculated using TAS Retrieval Retrieval Apr 17, 2024



Latitude: 26.653032 Longitude: -81.914093

Orange Grove Shopping Center North Fort Myers, FL		1.00 Mile Radius	3.00 Mile Radius	5.00 Mile Radius
	Q4 2023 Estimated Population	9,682	57,714	173,773
Population	2028 Projected Population	9,238	59,924	182,601
	2010 Census Population	7,893	44,967	133,975
	2000 Census Population	7,137	40,429	116,617
	1990 Census Population	6,355	37,475	104,659
	Historical Annual Growth 1990 to 2000	1.17%	0.76%	1.09%
	Historical Annual Growth 2000 to 2010	1.01%	1.07%	1.40%
	Estimated Annual Growth 2010 to2023	1.50%	1.83%	1.91%
	Projected Annual Growth 2023 to 2028	-0.93%	0.75%	1.00%
	Median Age	50.3	49.7	47.4
	Q4 2023 Estimated Households	3,941	24,547	71,686
	2028 Projected Households	3,751	25,375	74,641
	2010 Census Households	3,265	18,967	55,564
	2000 Census Households	2,832	16,718	47,992
Households	1990 Census Households	2,462	15,196	42,573
Iseh	Historical Annual Growth 1990 to 2000	1.41%	0.96%	1.21%
lou	Historical Annual Growth 2000 to 2010	1.43%	1.27%	1.48%
<u> </u>	Estimated Annual Growth 2010 to 2023	1.38%	1.89%	1.87%
	Projected Annual Growth 2023 to 2028	-0.99%	0.67%	0.81%
	Population per Household	2.44	2.34	2.40
	White	72.3%	65.0%	59.9%
ion 8	Black or African American	4.3%	4.9%	10.4%
opulatio by Race	Asian & Pacific Islander	1.5%	1.9%	1.6%
Population by Race	Other Races	3.4%	3.3%	3.9%
•	Hispanic Population	18.5%	24.8%	24.2%
		¢05 110	\$83,484	\$80,746
Income	Average Household Income Median Household Income	\$95,119 \$72,915	\$63,696	\$60,740 \$60,364
	Per Capita Income	\$38,922	\$35,636	\$33,589
Education (Age 25+)				
	Elementary	2.6%	4.4%	4.3%
	Some High School	3.7%	6.3%	7.4%
	High School Graduate	32.9%	34.4%	35.4%
de de	Some College	19.3%	20.7%	21.0%
₽ ₹	Associates Degree Only	13.5%	10.5%	9.0%
	Bachelors Degree Only Graduate Degree	20.1% 8.0%	15.8% 8.0%	14.6% 8.4%
SS	Number of Businesses	191	3,081	7,077
ine	Total Number of Employees	1,542	26,555	62,453
Business	Employees per Business	8.06	8.62	8.82
	Residential Population per Business	50.61	18.73	24.55